Overview of Kansas Behavioral Health Data:

Kansas Communities That Care (KCTC) Student and Young Adult Survey

MATERNAL AND CHILD HEALTH COUNCIL MEETING JANUARY 17,2018

Objectives

Share and discuss Kansas behavioral health data collected for adolescents and state, county and local levels

Share new Kansas young adult data age18-25

Demonstrate data availability and how to access data

Understand co-occurring relationships between data

Discuss how the data can be used by MCH populations and how it might tie back to MCH State Plan/Priorities



KANSAS Communities That Care Student Survey

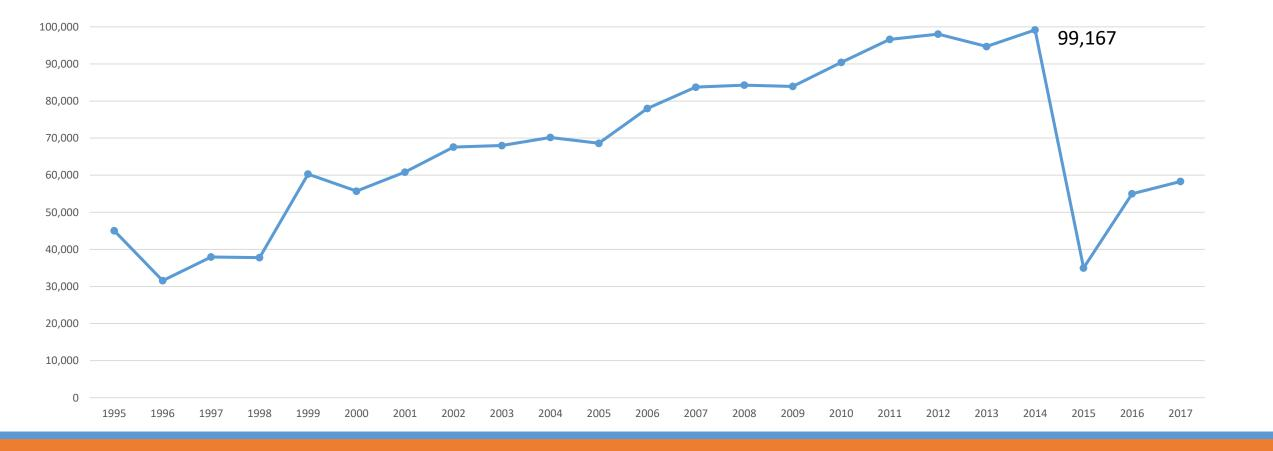


and Disability Services

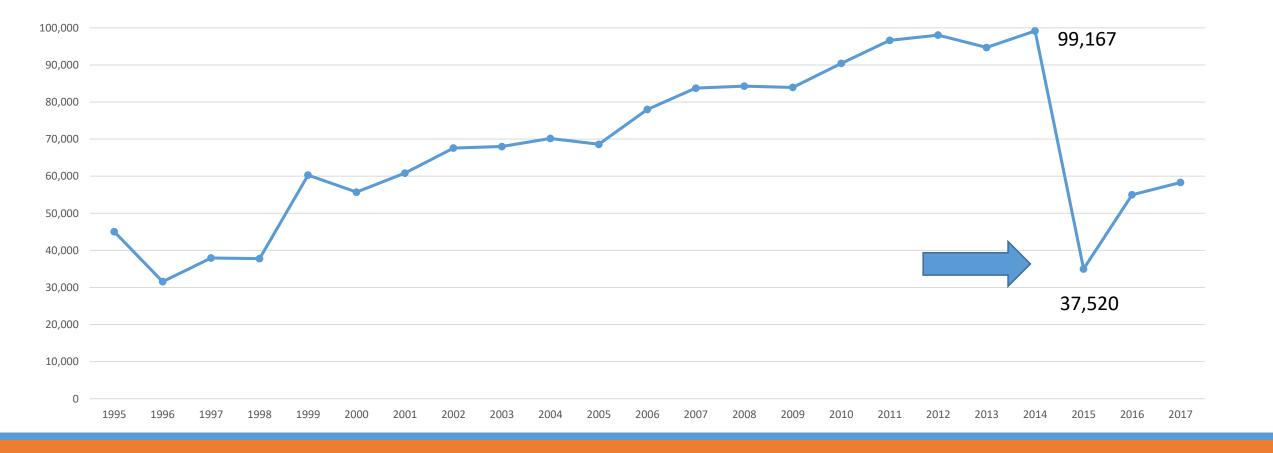
www.kctcdata.org



KCTC Participation



KCTC Participation





Learn More About How The KCTC Survey Benefits Our Communities And Our Schools.

County/S	State	- 0	R Se	lect JJA Dis	trict 🝷	OR	Kansas	s Young A	dult Surv	ey .11			
Rav	vlins	Decatur	Norton	Phillips	Smith	Jewell	Republic	Washingto	on Mars	hall Nem	aha Brov	vn Donip	bhan
Th	omas	Sheridan	Graham	Rooks	Osborne	Mitchell	Cloud	Clay	Pot		Jackson	Atchison	
Log	an	Gove	Trego	Ellis	Russell	Lincoln	Ottawa		Geary	y (Wabaunsee	Shawnee		wenworth Wyando Johnson
						Ellsworth	Saline	Dickinson	Morris		Osage		Miami
Wichita	Scott	Lane	Ness		Barton	Rice	McPherson	Marion	Chase	Lyon	Coffey		Linn
Kearny	Finn	iey	Hodgeman		Stafford	Reno	Harve	ey		Greenwood			
Grant	Haskell	Gray	Ford	Kiowa	Pratt	Kingman	Sedgwid		Butler		Wilson	Neosho	Bourbon
Stavane	Sawarr	Meade	Clark	Commente	Barber	Harris	Sumne	er C	Cowley	Elk			Crawford
	Rav Th Loga Wichita Kearny	Kearny Finn Grant Haskell	Rawlins Decatur Thomas Sheridan Logan Gove Kearny Finney Grant Haskell	Rawlins Decatur Norton Thomas Sheridan Graham Logan Gove Trego Wichita Scott Lane Ness Kearny Finney Hodgeman Grant Haskell Meado Clark	Rawlins Decatur Norton Phillips Thomas Sheridan Graham Rooks Logan Gove Trego Ellis Wichita Scott Lane Ness Rush Kearny Finney Hodgeman Edwards Grant Haskell Maarlo Clark	Rawins Decatur Norton Phillips Smith Thomas Sheridan Graham Rooks Osborne Logan Gove Trego Ellis Russell Wichita Scott Lane Ness Rush Wichita Scott Lane Ness Pawnee Kearny Finerrow Gray Ford Pawnee Grant Haskell Gray Ford Pawnee	Rawlins Decatur Norton Phillips Smith Jewell Jewell Thomas Sheridan Graham Rooks Osborne Mitchell Logan Gove Trego Ellis Russell Ellisworth Wichita Scott Lane Ness Rush Barton Rice Kearny Finney Hodgeman Pawnee Stafford Reno Grant Haskell Gray Ford Kiowa Pratt Kingman	$ \begin{array}{c c c c c c c c c c c c c c c c c c c $	$ \begin{array}{c c c c c c c c c c c c c c c c c c c $	$ \begin{array}{ c c c c c c c c c c c c c c c c c c c$	Rawlins Decatur Norton Phillips Smith Jewell Republic Washington Marshall Neme Thomas Sheridan Graham Rooks Osborne Mitchell Cloud $Ligetteeeeeeeeeeeeeeeeeeeeeeeeeeeeeeeeee$	Rawins Decatur Norton Phillips Smith Jewell Republic Washington Marshall Nemale Brow Thomas Sheridan Graham Rooks Osborne Mitchell Cloud Clay Pottawatomie Jackson Jackson Logan Gove Trego Ellis Russell Lincoln Ottawa Geary Wabaunsee Shawnee Wichita Scott Lane Ness Rush Barton Rice McPherson Marion Chase Osage Kearny Finney Hodgeman Pawnee Stafford Reno Harvey Graenwood Conderson Butler Greenwood Voodson Grant Haskell Ford Kiowa Pratt Kingman Stamer Stamer Ellis Wilson	Rawins Decatur Norton Phillips Smith Jewell Republic Washington Marshall Nemaha Brown Dong Thomas Sheridan Graham Graham Rooks Osborne Mitchell Cloud Pottawatornie Pottawatornie Jackson Jackson

Select a county on the map or in the dropdowns to view data :



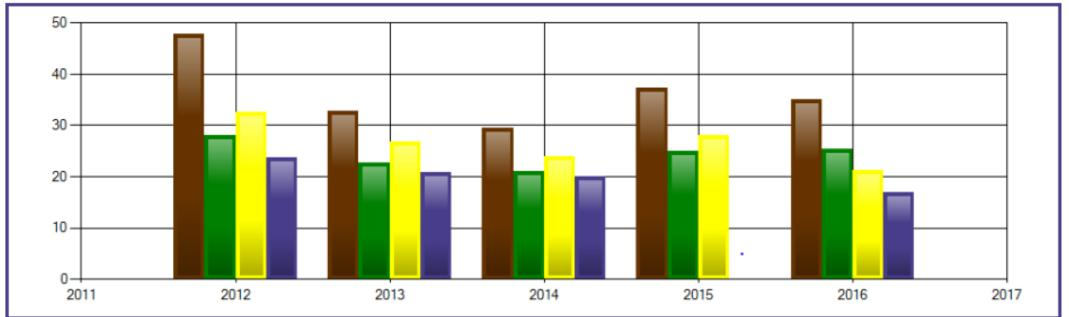
KANSAS Communities That Care Student Survey



Building, District, County & State Comparisons



Back to Questions/Indicators



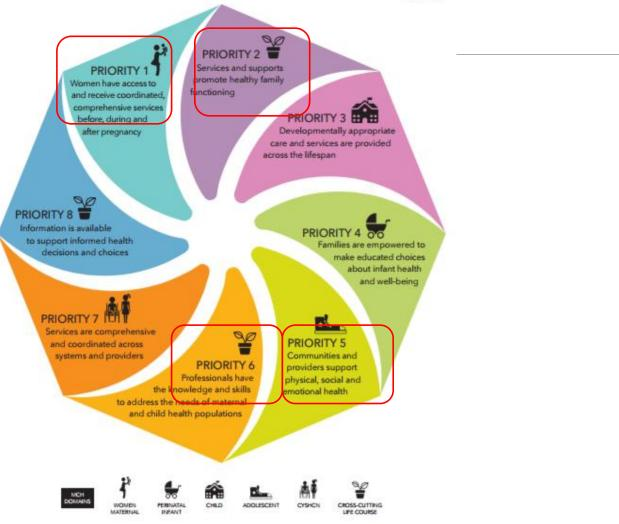
Year	2012	2013	2014	2015	2016
Building	47.89	32.86	29.49	37.29	35.00
District	28.08	22.66	20.98	25.00	25.38
County	32.60	26.78	23.92	28.10	21.18
State	23.75	20.87	19.91		16.98







.



Priority 2 – Services and supports promote healthy family functioning



Cross-cutting/ Life Course

Family Domain Risk Factors

County:

Shawnee County

•

Level:

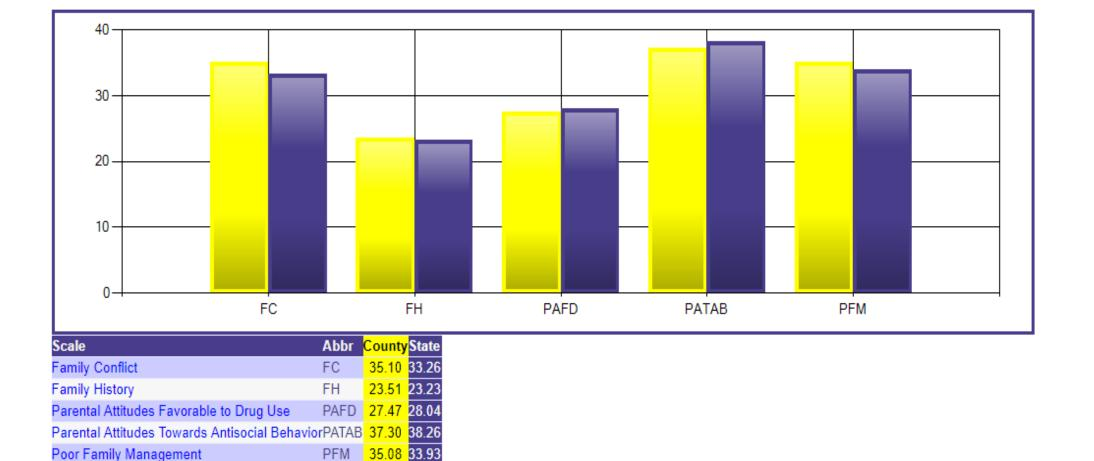
All Ages/Grades 🔻

Domain/Type:

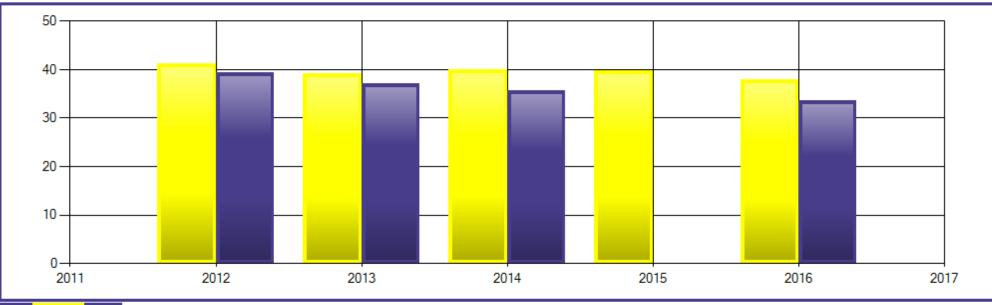
Family

•

Year:



2017 🔻



Year County State 2012 41.20 39.40 2013 39.10 37.09 2014 40.00 35.74 2015 39.86 2016 37.91 33.58

Question in Scale

The rules in my family are clear.

My parents ask if I've gotten my homework done.

When I am not at home, one of my parents knows where I am and who I am with.

Would your parents know if you did not come home on time?

If you drank some beer, wine, or hard liquor (for example, vodka, whiskey, or gin) without your parents' permission, would you be caught by your parents?

My family has clear rules about alcohol and drug use.

If you carried a handgun without your parents' permission, would you be caught by your parents?

If you skipped school without your parents' permission, would you be caught by your parents?

Family Domain Protective Factors

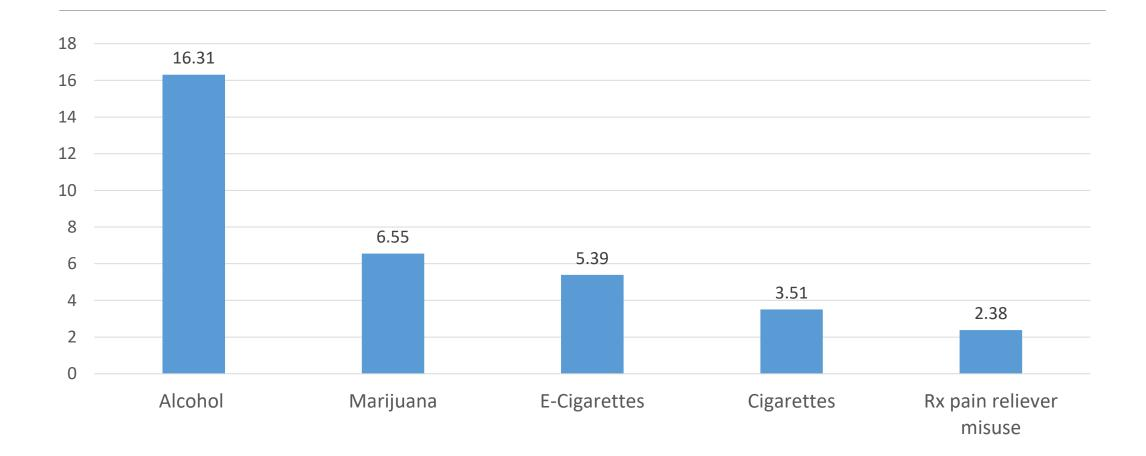


Priority Five - Communities and providers support physical, social and emotional health

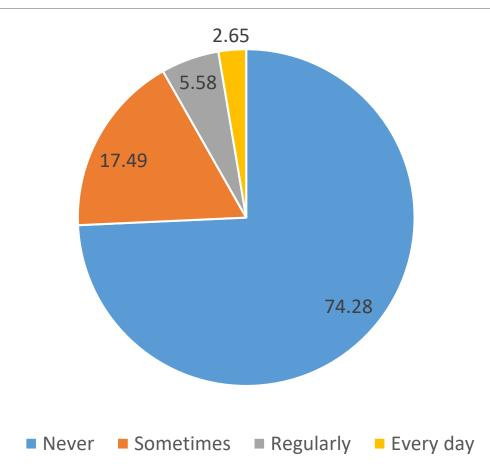


Adolescent

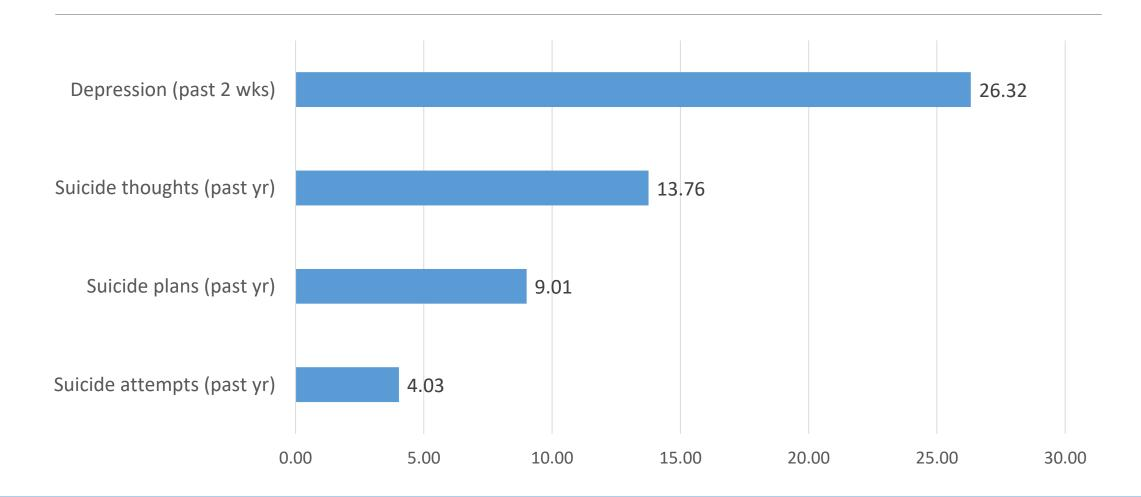
Youth Past 30-Day Substance Use



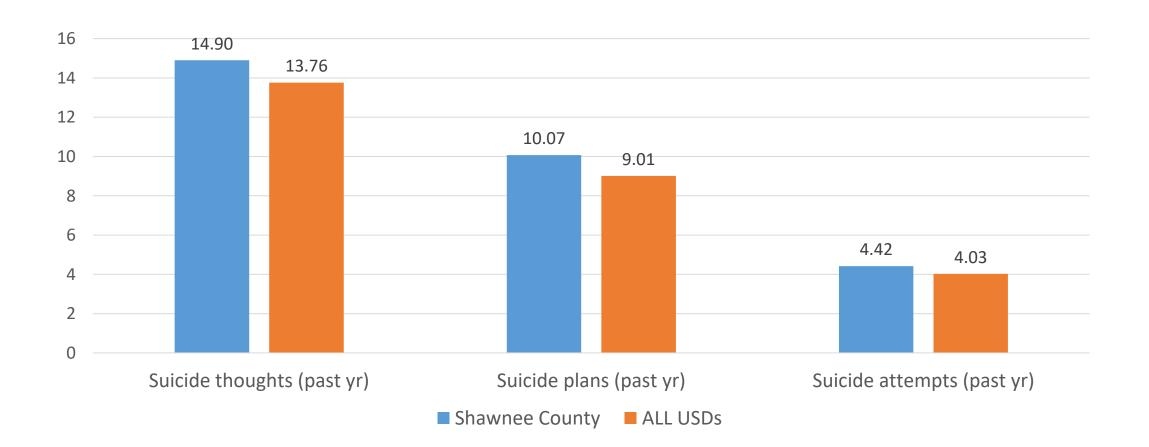
How often have you been bullied at school?



Youth Depression & Suicide



Youth Suicide Thoughts, Plans, Attempts – County to State Comparison



During the past 12 months, did you ever feel so sad or hopeless almost every day for two weeks or more in a row that you stopped doing some usual activities? (Percent of students responding)

	MIDDLE SCHOOLS			SCHOOLS	ALL SCHOOLS		
Possible Responses	District	Participating USDs	District	Participating USDs	District	Participating USDs	
No	70.9	75.6	68.5	71.1	70.2	73.7	
Yes	29.1	24.4	31.5	28.9	29.8	26.3	

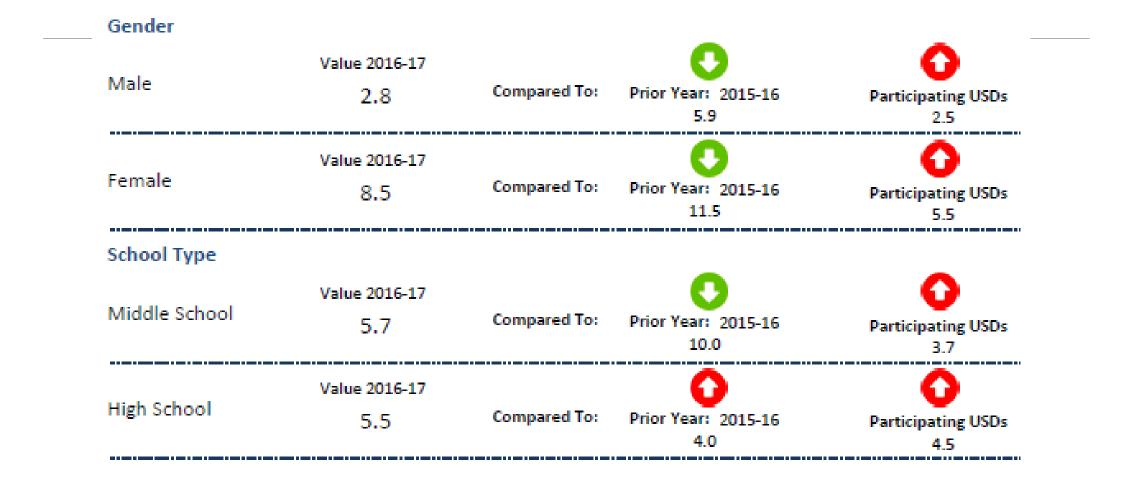
Self-Reported Demographic

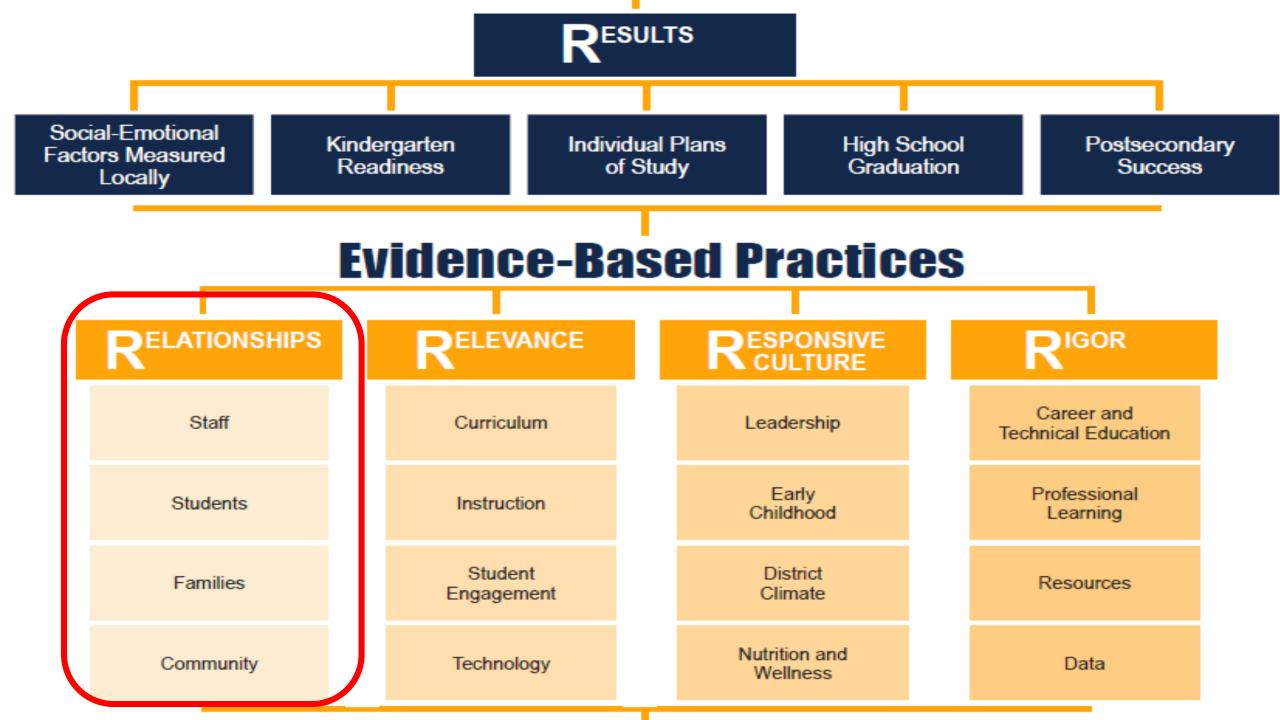
During the past 12 months, did you ever feel so sad or hopeless almost every day for two weeks or more in a row that you stopped doing some usual activities? (Yes)

* No data is shown for groups of < 10 students or < 25% participation

Grade

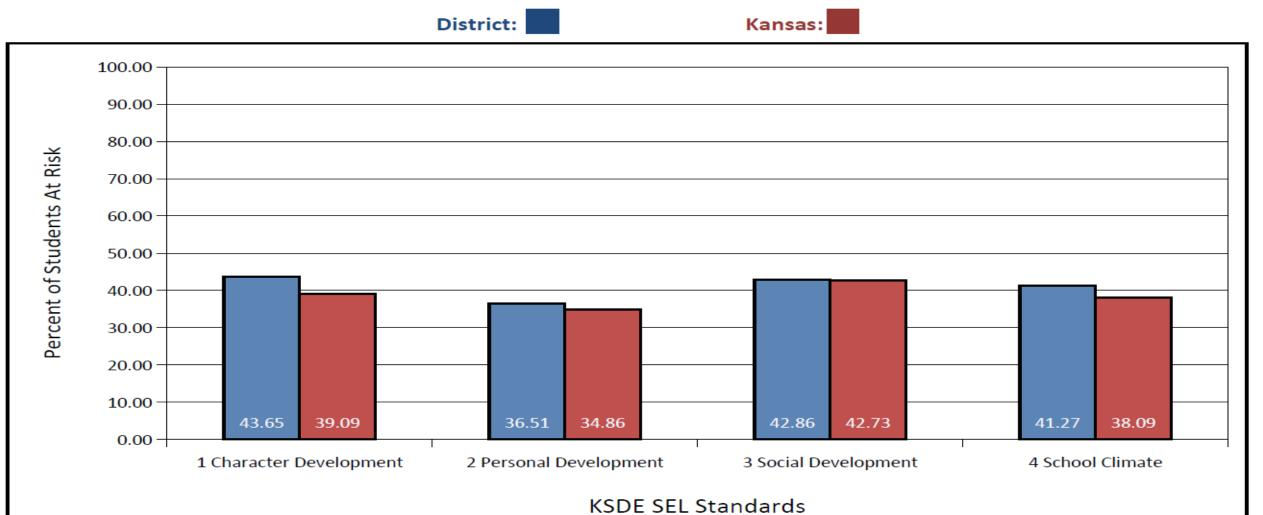
6th Grade	Value 2016-17 26.5	Compared To:	Prior Year: 2015-16 24.1	Participating USDs 22.3
8th Grade	Value 2016-17 31.7	Compared To:	Prior Year: 2015-16 31.3	Participating USDs 26.5
10th Grade	Value 2016-17 31.3	Compared To:	Prior Year: 2015-16 32.5	Participating USDs 29.9
12th Grade	Value 2016-17 31.8	Compared To:	Prior Year: 2015-16 37.2	Participating USDs 27.6







SECD Standards



Women of Child-Bearing Age

Priority 1 - Women have access to and receive coordinated, comprehensive services before, during and after pregnancy



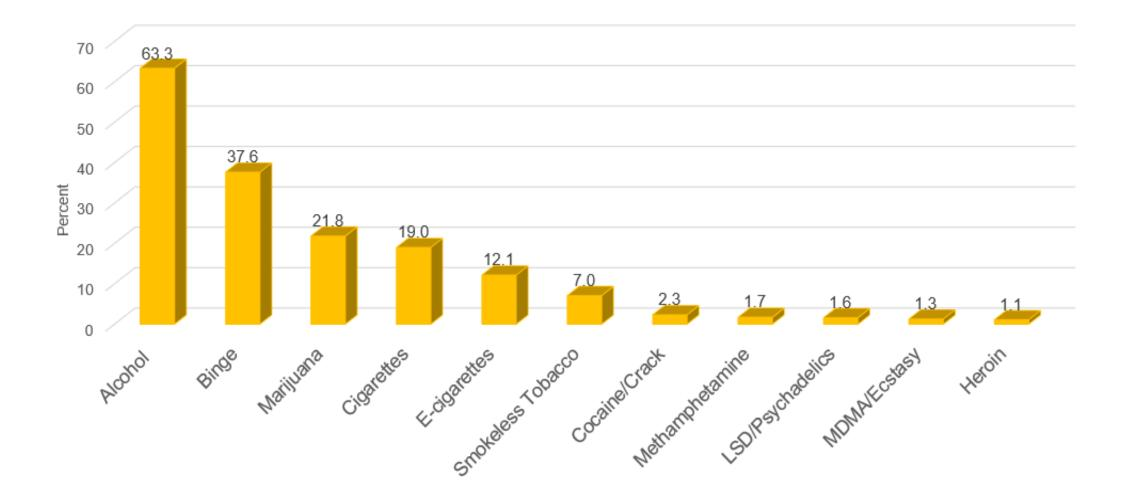
Priority 6 - Professionals have the knowledge and skills to address the needs of maternal and child health populations



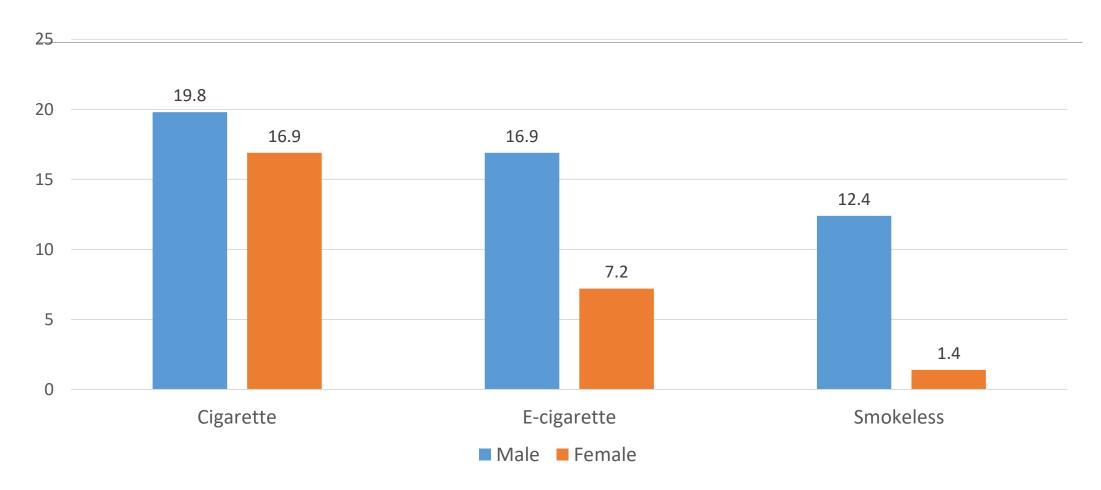
KANSAS YOUNG ADULT SURVEY



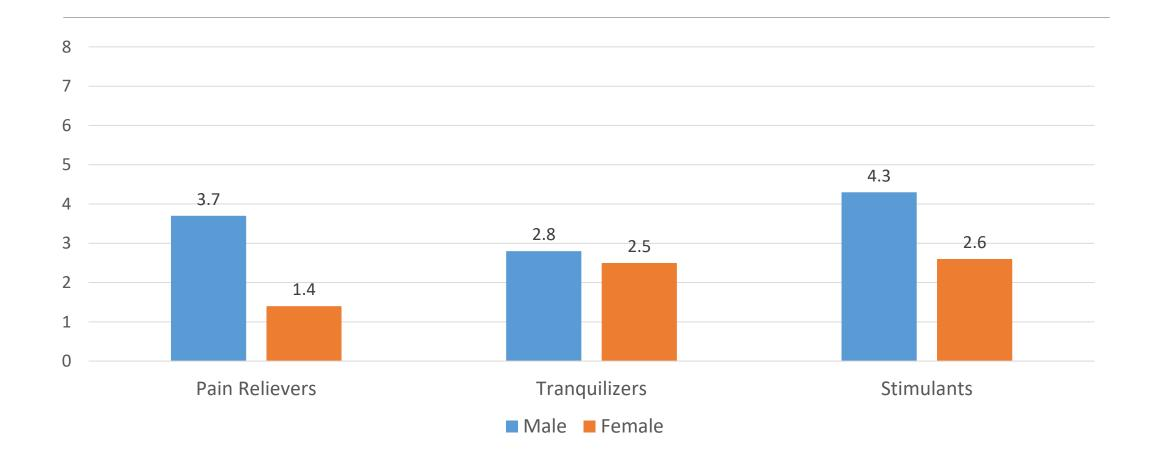
Young Adult Past 30-Day Substance Use



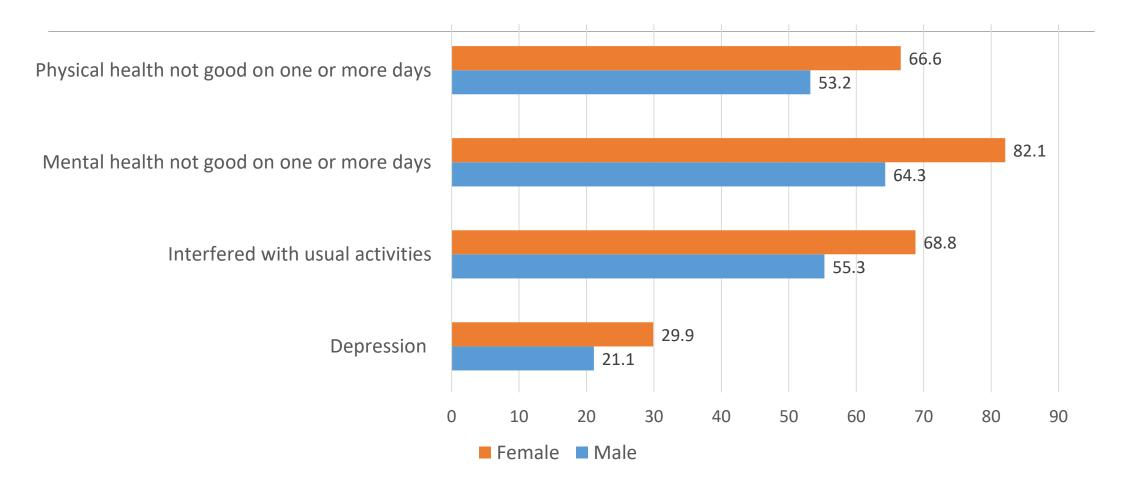
Young Adult Past 30-Day Tobacco Use by Gender



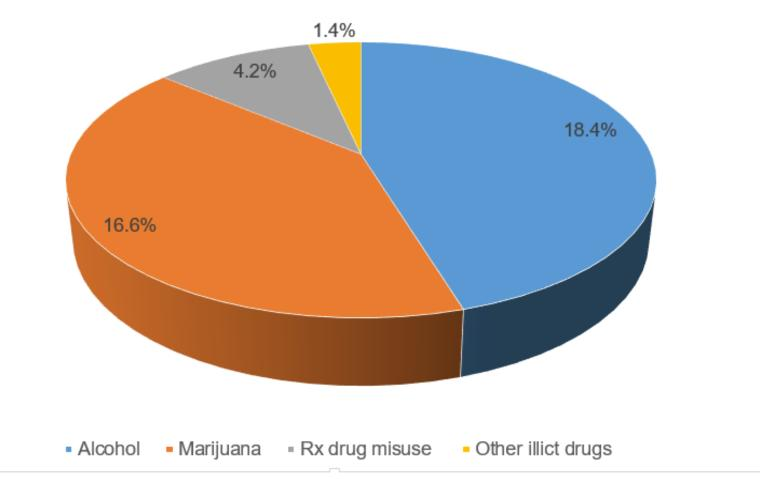
Young Adult Past 30-Day Rx Drug Misuse by Gender



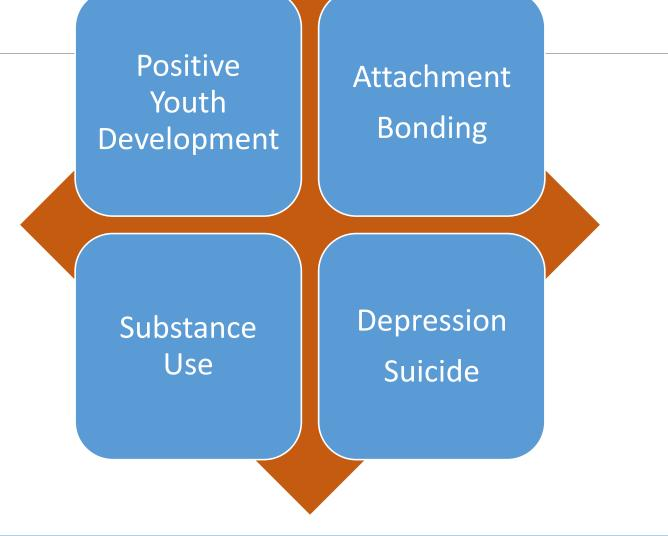
Young Adult Mental Health Concerns by Gender



Young Adult Driving Under the Influence

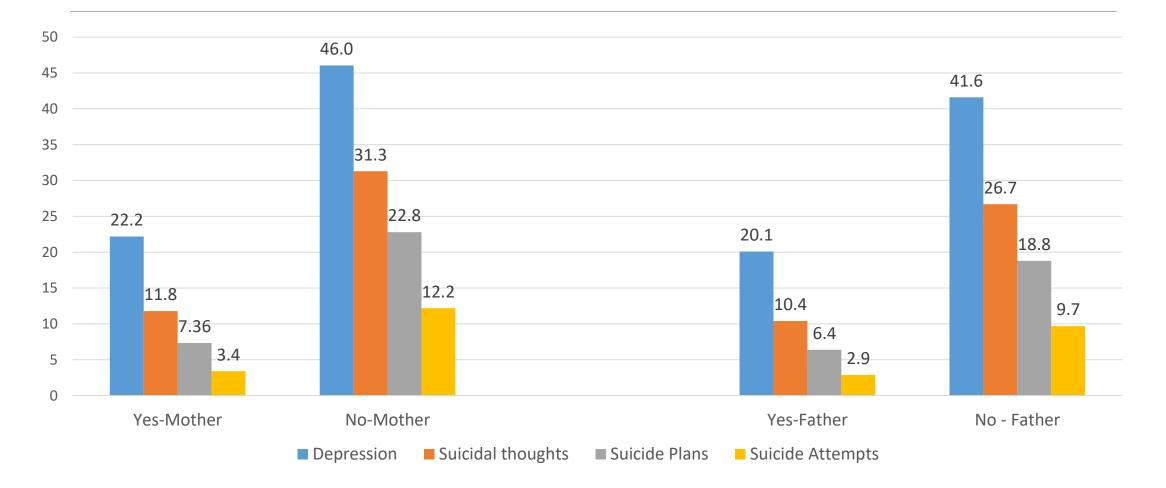


Interconnections



Kansas Youth Attachment & Depression/Suicide

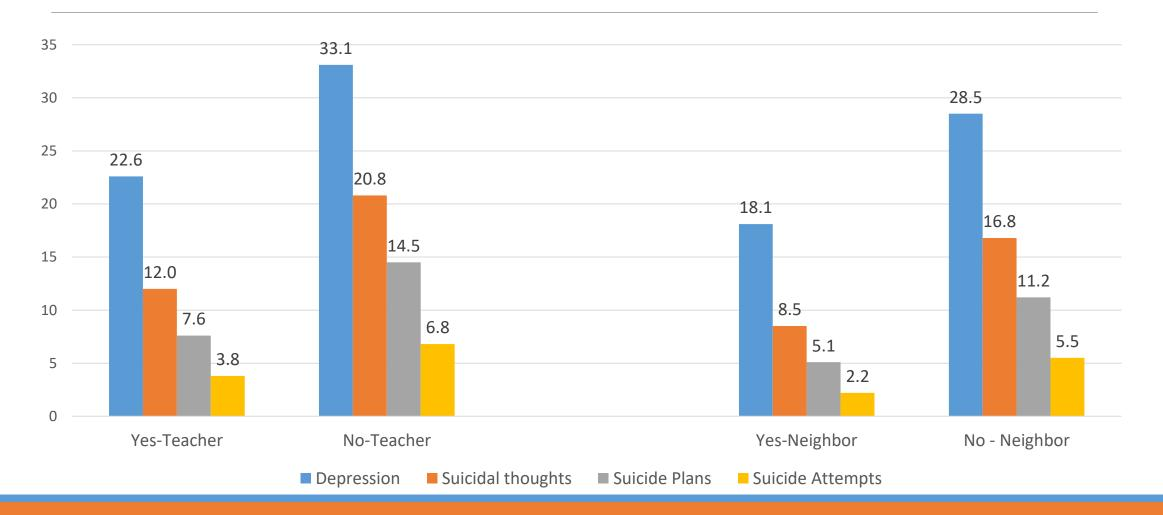
- I feel very close to my Mother/Father



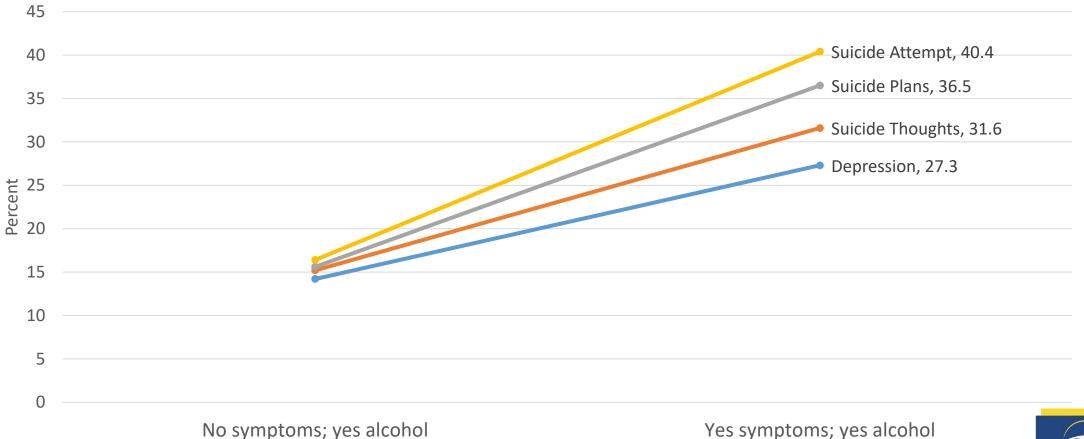
Kansas Youth Attachment & Depression/Suicide



- My teacher(s)/neighbor(s) notice when I do a good job and tell me about it.



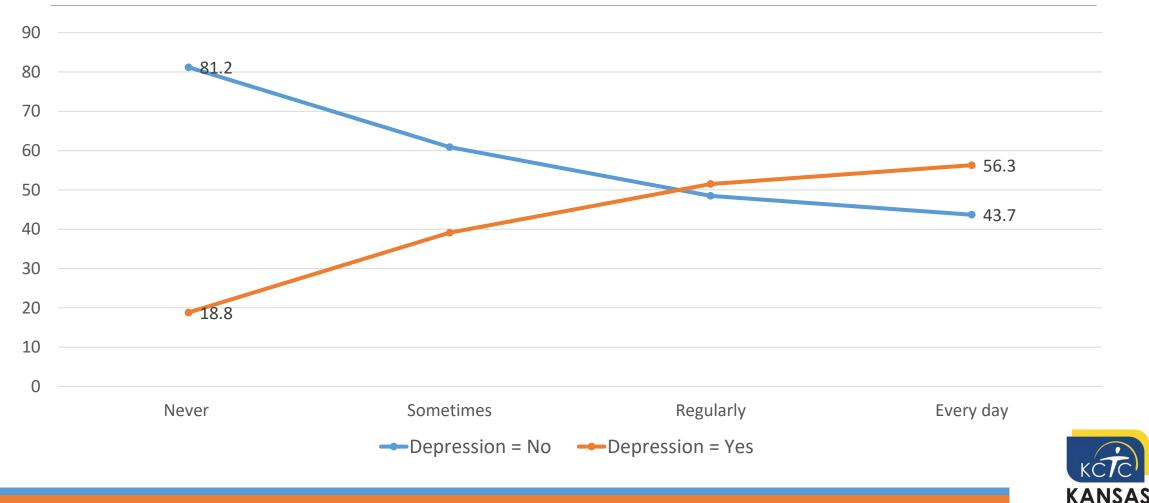
Youth Substance Use and Depression/Suicide - Past 30-day Alcohol Use





Youth Bullying & Depression/Suicide

- During this school year how often have you been bullied at school?



Communities That Care Student Survey

KANSAS BEHAVIORAL HEALTH INDICATORS DASHBOARD

KBHID Data Sources

Kansas Department for Aging and Disability Services (KDADS) Kansas Department of Health & Environment (KDHE) Kansas Department of Children and Families (DCF) Kansas State Department of Education (KSDE) Kansas Department of Transportation (KDOT) Kansas Bureau of Investigation (KBI) Kansas Department of Corrections (DOC) American Community Survey Monitoring the Future (MTF) Student Survey Data National Survey on Drug Use or Health (NSDUH)

Discussion

Lisa Chaney

Director of Research & Evaluation

Lisa.Chaney@Greenbush.org

620-724-6281





Kansas Prevention

CONNECTING Promotion Education COMMUNITIES Awareness Advocacy



